

# PARTNERSHIP LINK VVORKER

your PLW can....



## SUPPORT YOU TO COMPLETE EARLY HELP ASSESSMENTS

We can support you to complete Early Help Assessments and begin the process of identifying the needs of a family as early as possible




## OFFER ADVICE & GUIDANCE SESSIONS

Advice & guidance sessions can be for professionals or family members, to identify if Early Help is the support required



We offer quarterly Early Help Inductions, termly Early Help Assessment Workshops and bespoke\* training within your settings



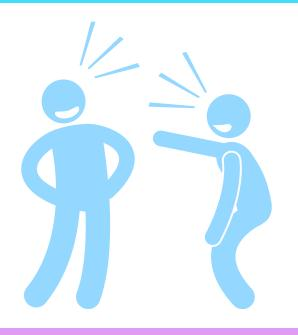
#### SUPPORT WITH MAKING ONWARD REFERRALS

If further referrals are made, such as Multi-Agency Request for Services (MARS), we can support you to complete these



### ROLE MODEL LEAD PROFESSIONAL

We can support you with taking on the role of Lead Professional



#### **VOICE OF THE CHILD**

We can support you with gathering the voice of the child

### CHAIR TEAM AROUND THE FAMILY MEETINGS

If you are Lead Professional, we can support by chairing TAF meetings



## SUPPORT YOU TO GET THE RIGHT SUPPORT AT THE RIGHT TIME


We can support you to get the right support for the family at the right time





### WORK COLLABORATIVELY

We can support you with taking a multi-agency approach



#### **GET IN TOUCH....**

01925 443 136

earlyhelpsupport@warrin gton.gov.uk

\*for bespoke training, please contact the EHST team